


**PRODUCT GUIDE**

# **THE SKINNY BOTTLE.**

LIPOLYSIS & SKIN TIGHTENING SOLUTION  
FOR FACE & BODY



Introduction of

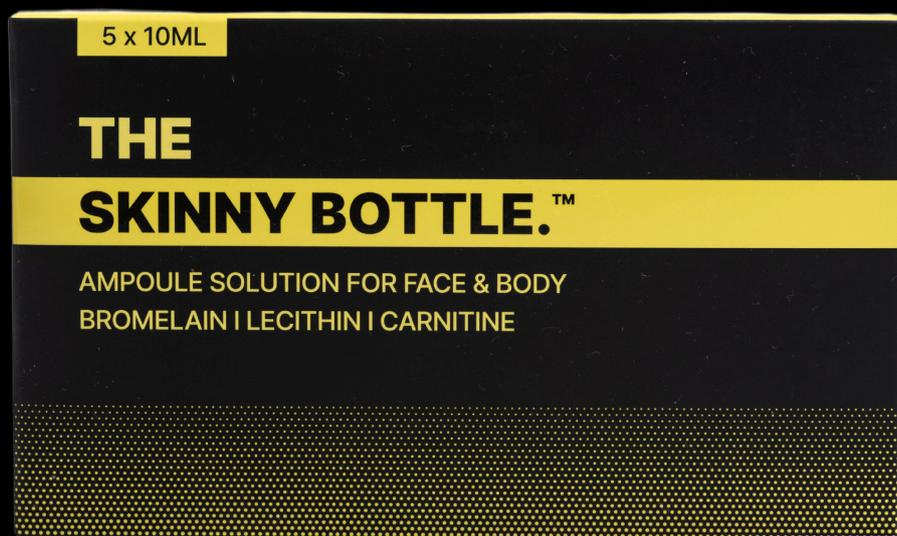
# THE SKINNY BOTTLE.

New advanced lipolysis and skin tightening solution for the face and body.

A high concentration fat dissolve solution that combines:

- **Carnitine**
- **Bromelain**
- **Lecithin**

Active ingredients accelerate fat dissolution, accelerate metabolism and target cellulite, making **THE SKINNY BOTTLE** the best all in one formula for fat loss.



# Why use **THE SKINNY BOTTLE.**

Lipolysis products typically cause wrinkles and sagging skin post treatment.

**THE SKINNY BOTTLE** is crafted to minimise these wrinkles, preserving skin elasticity.



Packed with **cell growth factors, collagen promoters** and **antioxidants**, it rejuvenates the skin.

What's in

# THE SKINNY BOTTLE.

## Lecithin

Powerful anti-oxidant and decomposes excess body fat.

## L-Carnitine

accelerates fat dissolution, reduces the appearance of cellulite, pain and swelling.

## Bromelain

anti-inflammatory increases fat metabolism.

## Antioxidants

Glutathione, Arginine, Pentylene Glycol helps rejuvenate, tighten & brighten the skin.

## Riboflavin

anti-oxidant and supports rapid fat breakdown.

## Peptides

promote skin elasticity and collagen production.

## Papain

fat burning enzyme which aids fat break down.



Let's look further

# THE SKINNY BOTTLE.

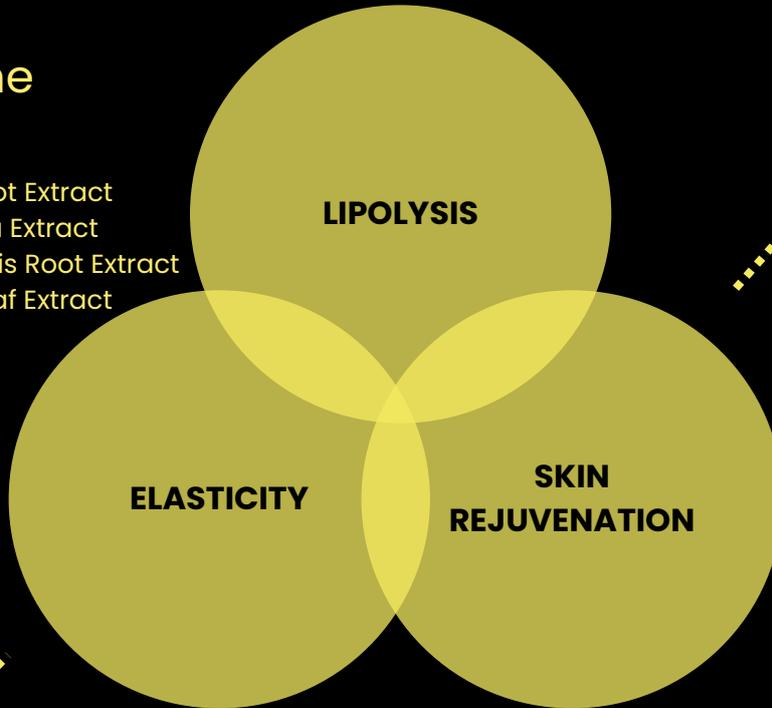
## LIPOLYSIS

- Bromelain
- Lecithin
- Riboflavin
- L-Carnitine
- Papain

Salvia Miltiorrhiza Root Extract  
Chamomilla Recutita Extract  
Scutellaria Baicalensis Root Extract  
Camellia Sinensis Leaf Extract

## SKIN ANTIOXIDANT

- Riboflavin
- Centella Asiatica Extract



## MULTI-PEPTIDE


- Acetyl Hexapeptide-8
- Palmitoyl Pentapeptide-4
- Palmitoyl Tetrapeptide-7

## ANTIOXIDANT SOOTHING BRIGHTENING

- Glutathione
- Arginine
- Pentylene Glycol

# Protocol for face

## TOTAL USAGE & VOLUME



● V- Line: 5-10cc


● Double chin: 10-20cc

- ✓ Needle: 27-30G
- ✓ Recommend to use cannula or 30G needle
- ✓ Usage per point: 0.1-0.25cc  
(sub mental: 0.5-0.8cc)
- ✓ Point interval: 0.5-1.0cm

# Protocol for body

## TOTAL USAGE & VOLUME

- Arms: 20-30cc
- Love handle: 30-50cc
- Inner thigh- 20-50cc
- Abdomen: 30-40cc



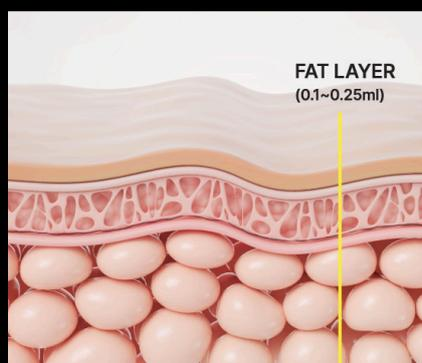
- ✓ Point interval: 1.0-2.0cm
- ✓ Insert cannula to the subcutaneous fat layer and use solution widely
- ✓ Recommend to use long cannula 21-23G, 70-100mm length
- ✓ Usage per point: 1.0cc- 2.0cc (using 27-30G needle)
- ✓ Based on palm width, usage is about 10cc

# How to use **THE SKINNY BOTTLE.**

## Face



Use a 4mm needle to vertically pinch the skin.



Administer **0.1~0.25ml per point** into the fat layer or muscle on the face.



Gently massage the area afterward.

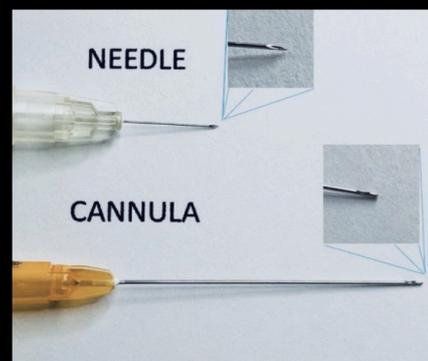
## Body



Adjust needle depth to 4-6mm based on location.




Aim for upper layer of fat for best effect.



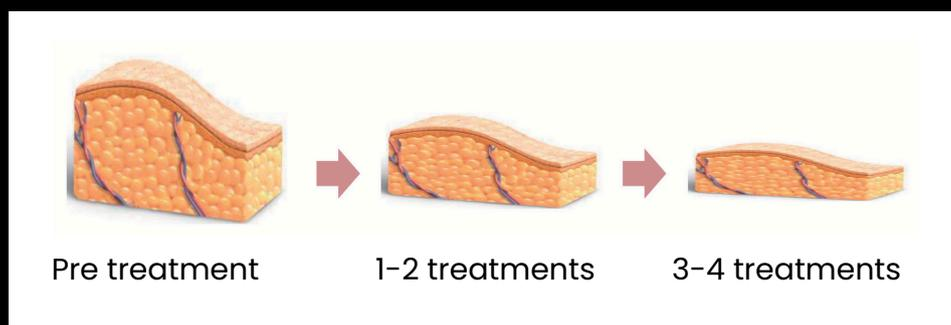
Consider using cannula needle for fan-shaped direction.

# Cycle of treatment

## THE SKINNY BOTTLE.



It is recommended to plan a long-term program of **3-5 sessions** at intervals of about **2 weeks**, leaving a gap after the third session, under consultation with a medical professional after determining the area and volume of fat.



After care

# THE SKINNY BOTTLE.



Don't drink alcohol 24 hours before or after treatments

Expect bruising and swelling, apply a cold compress



Gently massage the area to help spread the product

Drink plenty of water to aid results and fat breakdown

Avoid exercise, swimming pools, hot tubs and saunas for 5 days



Maintain a balanced diet, rich in nutrients for result longevity

Contact your practitioner with any concerns

# Results

## THE SKINNY BOTTLE.



# **THE SKINNY BOTTLE.**

[www.skinnybottle.co.uk](http://www.skinnybottle.co.uk) | [sales@skinnybottle.co.uk](mailto:sales@skinnybottle.co.uk)